The Chess PUZZLE Book

Mastering the Positional Principles

> Karsten Müller & Alex Markgraf Foreword by Mark Dvoretsky

The Chess Puzzle Book 4

Mastering the Positional Principles

by

Karsten Müller & Alexander Markgraf

Foreword by Mark Dvoretsky



2012 Russell Enterprises, Inc. Milford, CT USA The Chess Puzzle Book 4 Mastering the Positional Principles by Karsten Müller Alexander Markgraf

ISBN: 978-1-936490-52-3

© Copyright 2012

Karsten Müller, Alexander Markgraf

All Rights Reserved

The Chess Puzzle Book 4 is the fourth volume in the series formerly known as the ChessCafe Puzzle Books.

No part of this book may be used, reproduced, stored in a retrieval system or transmitted in any manner or form whatsoever or by any means, electronic, electrostatic, magnetic tape, photocopying, recording or otherwise, without the express written permission from the publisher except in the case of brief quotations embodied in critical articles or reviews.

Published by:

Russell Enterprises, Inc. P.O. Box 3131 Milford, CT 06460 USA

http://www.russell-enterprises.com info@russell-enterprises.com

Cover design by Janel Lowrance Foreword by Mark Dvoretsky translated from the Russian by Inga Gurevich

Printed in the United States of America



Table of Contents

Signs and Symbols	
Foreword	
Introduction	
Chapter 1: Prophylaxis	
(1.1) The Theoretical Concept	
(1.2) How to Train Prophylactic Thinking?	
(1.3) Prophylaxis in the Middlegame	9
Chapter 2: The Principle of Two Weaknesses	
Chapter 3: The Right Exchange	
(3.1) Exchange your opponent's active pieces.	
(3.2) The attacker does not want to exchange attacking potential.	
(3.3) Defenders of weaknesses should be exchanged.	
(3.4) It is not important what is exchanged, but what remains on the board.	54
(3.5) A rook fighting against minor pieces welcomes exchanges.	54
(3.6) Exchanging the bishop pair can transform an advantage.	56
(3.7) The side with the space advantage tries to avoid exchanges.	57
(3.8) When the opponent has static weaknesses,	61
reduce his dynamic potential.	
(3.9) The defender exchanges pawns.	61
Chapter 4: Domination	
(4.1) Dominating a Knight	
(4.2) Dominating a Bishop	
(4.3) Restricting the Whole Army	
Chapter 5: Do Not Rush	
Chapter 6: Converting an Advantage	90
(6.1) Material Advantage	90
(6.2) Positional Advantage	93
Tests	108
Solutions: Chapter Exercises	
Solutions: Tests	
Sources	

The Chess Puzzle Book 4

Signs and Symbols

1-0	White wins
0-1	Black wins
¹ / ₂ - ¹ / ₂	Draw agreed
+	check
#	mate
!	a strong move
!!	a brilliant or unobvious move
?	a weak move, an error
??	a grave error
!?	a move worth consideration
=	an equal position
ŧ	White is slightly better
±	White has a clear advantage
+-	White has a winning position
₹	Black is slightly better
Ŧ	Black has a clear advantage
-+	Black has a winning position
∞	an unclear position
811	with compensation
ol	Olympiad
m	match
ch	championship
wch	world championship
corr	correspondence game
[W]	White to move
[B]	Black to move
(D)	see the next diagram

Foreword

Regular training plays, or rather, should play, an important role in self-improvement. The participants of any sport know this, as do musicians, dancers, etc. Unfortunately, most coaches and their students ignore this technique for some reason.

For those players who are ready to improve their skills and learn new techniques, rather than just strain their memories with limitless opening analysis, it is important to find a high-quality collection of exercises involving various chess topics. Grandmaster Karsten Müller's Puzzle Book series can be a great help.

This is the fourth book in the series, and, in my opinion, the most interesting and useful. The thing is, there are many tactics books. Not all are created equal; only some are of very high quality. Books with positional exercises are much less common, although you can still find some in the huge market of chess literature. However, I cannot think of any books with high-quality exercises regarding such topics as domination, the "do not hurry" principle, the principle of two weaknesses, etc., all of which are discussed by Müller and his co-author Alexander Markgraf.

A significant number of the exercises in this new book pertain to the realization of an accumulated advantage. In making decisions, one has to consider not only purely chess implications but also psychological factors. Indeed, it often makes sense to choose a continuation that is not objectively strongest, instead making things easier for the player or creating difficulties for the opponent, helping him make mistakes.

A strong chess player and an experienced coach (and Müller has considerable coaching experience) is able to explain the inner logic of these positions, a logic that is sometimes not quite obvious at first sight. The authors' comments to the positions, which explain the topic which is being discussed, are interesting and instructive. It is not as simple with the exercises, which the readers have to solve on their own.

Indeed, for the positional exercises (as opposed to purely tactical ones), which involve no small part of psychology, there can be different interpretations. It can be difficult to decide which approach is correct. Moreover, even a computer often does not give clear preference to one or another. However, when you compare your decision to the authors' comments, you can trust their opinion. Indeed, Müller's previous books and articles have established his reputation as an extremely diligent author who always carefully checks his material. On the other hand, bearing in mind that the exercises of this kind often do not have a unique solution, you might stay with your own solution. Careful examination and com-

The Chess Puzzle Book 4

parison to the author's solution is very useful in any case, regardless of your final conclusion.

I hope that you enjoy this new book by Müller and Markgraf and I encourage you to seriously study the positions discussed in the book. As a result, you will significantly progress in your understanding of chess and improve your results.

Mark Dvoretsky Moscow June 2012

Introduction

Many coaches agree that solving exercises without moving the pieces is a good way to train and improve your abilities. And, of course, books with tactical puzzles abound. But what about other areas of the royal game? Here much less material is available. The present book mostly deals with the important technical question of how to convert a static advantage. A few chapters like prophylaxis and the right exchange also tackle wider issues. The chapters on prophylaxis and the principle of two weaknesses are based on works by Alexander Markgraf to get his A and B German trainer licenses. They have been translated, checked and rewritten by Karsten Müller to fit into this series.

Finally we want to thank our publisher Hanon W. Russell for his help and cooperation, Mark Dvoretsky for his foreword and our students Fiona Sieber, Spartak Grigorian, Philipp and Marcel Kyas, Rasmus Svane, Jonas Lampert, Julian Kramer, and Daniel and Julian Grötzbach for testing the exercises. We wish you a lot of fun while improving your positional feeling!

Karsten Müller and Alexander Markgraf Hamburg March 2012

Chapter 1 Prophylaxis

(1.1) The Theoretical Concept

Nimzowitsch introduced the concept of prophylaxis. He valued it very highly and even made it the most important principle of positional play. In his work My System he defined prophylaxis as "taking precautionary measures to render positional harmful options harmless." In principle, he distinguished between two forms of prophylaxis: the inner and the outer. Outer prophylaxis means stopping the ideas and plans of the opponent, especially so-called freeing moves. Inner prophylaxis means overprotecting important points, for example, the base of a pawn chain.

Among the modern authors who have dealt with prophylaxis, Dvoretsky stands out. He not only found good examples for prophylactic play, but also formed a model of thought for employing the principle of prophylaxis in a practical game - the so-called "prophylactic thinking." He recommends that you should ask yourself, after every move, what the opponent is threatening or planning, especially what he would play if it were his move. Furthermore, your ability should be trained to use those answers in your own processes in reaching a decision. Dvoretsky stresses explicitly that this method is not a pure chess phenomenon. The psychological aspects must be taken into consideration as well: "It is in the nature of mankind that he thinks mostly about his own plans, ideas and feeling. The opponent (and in chess the opponent has exactly the same rights!) is often forgotten and from time to time we even shed tears." It is indeed helpful to ask yourself during the games: "What is my opponent planning?" Only in this way is it possible to make sure, that we give the opponents plans the same priority as ours."

(1.2) How to Train Prophylactic Thinking?

Why should a chessplayer try to master the concept of prophylaxis? Chess is a game between two players. Both have the same options and rights. So an optimal plan always has to take the options of the opponent into account and put one's own aims forward. Prophylactic thinking is relevant in almost all positions. If you have already achieved a large advantage, it is important for its realization to give the opponent no more counterplay than absolutely necessary. Otherwise the opponent must be beaten twice or three times in every game. In tactical positions, it is also very important to deal with your opponent's options. If this concept is applied carefully, then the number of tactical oversights can be reduced considerably.


The defense of difficult positions is often based on preventing an opponent's plans and ideas. This is of course much easier if you see them before they appear on the board. As the attacker, you should search for defensive setups early and not when they repel your attack for good. So prophylactic thinking can be found and applied in all phases of the royal game, regardless if you are dealing with the opening, middlegame or endgame, or if you are dealing with a strategic, tactical or technical position.

So progress in understanding prophylaxis is progress in all areas of chess. But the very broad field of prophylaxis also introduces problems for both trainer and student. Successful prophylaxis can only be applied if the type of the position at hand and the plans of both sides are fully understood. For example, the side with the pair of bishops should be aware that one main plan of the opponent is to halve the pair. With certain pawn structures, it is important to know which pieces should be exchanged and which should remain on the board to use, e.g., an outpost.


In the endgame you should know which theoretical positions are won and which are drawn. This could be continued of course. So the training of prophylaxis should always be in accordance with the general development of the student. Nevertheless, one issue that arises is whether the method of prophylactic thinking - the constant searching for the opponent's plans – should be introduced early in training, so that the student can get used to it. Classical games of great master of prophylaxis are very helpful for this purpose. Petrosian and Karpov come particularly to mind. Both players had a very prophylactic style. Petrosian thought in larger dimensions and tried to prevent any counterplay during the whole game. The following game is quite typical of this. At first, Petrosian seems to start an attack with his pawns on the kingside in a typical King's Indian position. But in reality, his aim is to close that wing, stopping the usual source of counterplay ...f7-f5, and then to attack undisturbed on his home turf, the queenside.

01.01 Petrosian – Schweber Stockholm Interzonal 1962 King's Indian Defense [E73]

1.d4 勾f6 2.c4 g6 3.公C3 鼻g7 4.e4 d6 5.鼻e2 0-0 6.鼻g5 h6 7.鼻e3 e5 8.d5 c6 9.h4 c×d5 10.c×d5 勾bd7 11.h5 (D)



At first this looks like an attack, but in reality, Petrosian wants to prevent Black's play before it begins. 11...g5 12.f3 a6 13.g4 b5 14.a4 b4 15.公b1 a5 16.公d2 公c5 17.Q×c5 d×c5 18.Qb5 Qb7 19.公e2 公e8 20.Q×e8 莒×e8 21.公c4 Qa6 22.營b3 營f6 23.贳c1 Qf8 24.公g3 Qc8 25.0-0 莒d8 26.登g2 莒a7 27.莒f2 登h7 28.罠fc2 (D)





Prophylaxis

A complete triumph of Petrosian's strategy. Black is positionally lost, as he has many structural weaknesses and no counterplay. 28...曾a6?! 29. ④×e5 邕c7 30. ⑤c4 鱼g7 31. 曾d3 歐g8 32. 邕d2 邕e7 33. e5 鱼×e5 34. ⑤×e5 邕×e5 35. 徵×a6 鱼×a6 36. 邕×c5 鱼c8 37. 邕×a5 f5 38. g×f5 鼻×f5 39. ⑥×f5 邕×f5 40. 邕b5 邕df8 41. d6 邕×b5 42. a×b5 ⑤f7 43. d7 1-0


Karpov's style is more concrete. He stops threats of his opponent that might arise in a few moves. This is wellillustrated by the following example:

01.02 Karpov – Yusupov USSR (ch) Moscow 1983 [W] (D)





24... 賞b6 Trying to regroup the knight with 24.... a5 is met by 25. ab1! (Karpov in Informant 35/427) 25... 纪c4 26. 邕×b4 邕×b4 27. 營×b4 as 27... I ×a2?? runs into 28. 8 b8+ 8 h7 29.\b1++-. 25.曾b1 鬥ab8 26. 賞c5! Karpov now stops ... 句a5 directly. 26... 勾d8 27. 当cc2 勾c6 28. 尚c1 肖8b7 29. 肖c5 The motif repeats itself 29....勾e7 30.當h2 Now Karpov plans and attack on the kingside to open a second front, which induces a mistake immediately. 30.... § f5? Yusupov had to sit tight and wait with, e.g., 30... 2a6. 31.2bc2 **邕g6?! 32.邕×c7 邕×c7 33.邕×c7** 曾b5 34.g4 勾h4 35.邕c8+ 曾h7 36. 當d1 當a6 37. 邕c2 f5?! 38. 當g3 f×g4 39.當×h4 g×h3 40.f4 皆e6 41. 當h5 當e7+ 42. 當×h3 當f7 (D)



Now comes Karpov's tactical point, the prophylactic **43. 冯h2!! 營d7**+ **44.f5 1-0**

In addition to these two great players, studying the games of Dvoretsky's students Yusupov and Dolmatov is productive.

(1.3) Prophylaxis in the Middlegame

Because of the universal nature of prophylaxis, we cannot deal with all aspects extensively and will mostly deal with middlegames. In the opening